



0.3

0.1

3.6

19

1.2

0.6

Year To Date



Since

62.2

50.2

Since

3.0

2.5

2022

2.3

1.4

0.8

0.1

1 Month 1 Year 3 Year Inception

1 Year 3 Year 5 Year Inception

10.5

5.7

2.8

1.5

2023

3.7

2.1

3.6

1.9

3.4

19

2024

3.6

1.9



AHAM Aiiman Money Market Fund

The Fund aims to provide short-term liquidity and income, whilst maintaning capital stability in diversify portfolio of Islamic Money Market Instruments.

Fund Category Islamic Money Market

Fund Type

Benchmark 1-month GIA quoted by Maybank

Base Currency

Launch Date / IOP

November 13, 2008 / MYR0.50(MYR)

Financial Year End August 31

Subscription

Cash / EPF Initial Sales Charge

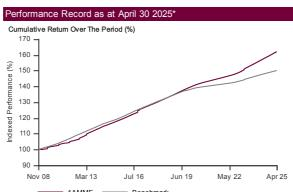
Annual Management Fee Max 0.50% per annum

Minimum Investment Minimum Subsequent Investment MYR1,000 / MYR100(MYR)

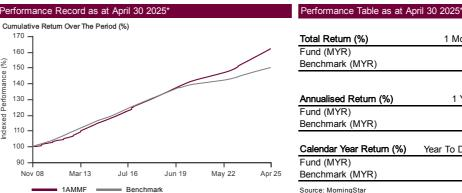
As at April 30, 2025* Fund Size / NAV Per Unit MYR13703.6million / MYR0.5876(MYR)

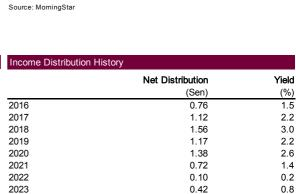
Portfolio Yield

Portfolio Duration 103 days




November, 2008 to April, 2025 NAV-NAV prices and assuming reinvestment of distributions into the Fund, gross investment based in MYR. The value of Units may go down as well as up. Past performance is not indicative of future performance. Source: MorningStar





2023 0.42 0.45 2024 2025 0.06 Distribution Policy: The fund will distribute income subject to the availability of

income. Monthly: MYR



Maturity Profile as	s at April 30 2025*	
0-3 months –		48.6%
3-6 months –	30.8%	
6-9 months –	19.6%	

Eased on the Fund's portfolio returns as at March 31 2025, the Volatility Factor (VF) for this Fund is 0.2 for MYR Class (Vey Low) (source: Lipper). Very Low includes Funds with VF that are not more than 9.15. Moderate includes Funds with VF that are above 1.2.075. High includes Funds with VF that are above 1.2.075 but not more than 9.215. Moderate includes Funds with VF that are above 1.2.075. High includes Funds with VF that are above 1.2.075 but not more than 16.46. Very High includes Funds with VF that are above 1.6.46. The VF means there is a possibility for the Fund in generating an upside return around this VF. The Volatility Class (VC) is assigned by Lipper based on quintile ranks of VF for qualified funds. The Fund's portfolio may have changed since this date and there is no guaranteed that the Fund will continue to have the same VF or VC in the future. Presently, only funds launched in the market for at least 36 months will display the VF and its VC.

A copy of the Prospectus and Product Highlights Sheet ("PHS") can be obtained at AHAM Asset Management's ("AHAM Capital") sales offices or at www.aham.com.my. Investors are advised to read and understand the contents of Prospectus and the corresponding PHS before investing. There are fees and charges involved when investing in the Fund. Investors are advised to consider and compare the fees and charges as well of the risks carefully before investing. Investors should make their own assessment of the risks involved in investing and should seek professional advice, where necessary. The price of units and distribution payable, if any, may go down as well as up and past performance of the funds should not be taken as indicative of its future performance. The Securities Commission Malaysia has not reviewed this marketing/promotional material and takes no responsibility for the contents of this marketing/promotional material.

MAY 2025 | FUNDamentals **Built On Trust**

The data provided above is that of the Fund and is a percentage of NAV as at April 30 2025. All figures are subject to frequent changes on a daily basis and the percentages might not add up to 100% due to rounding To invest in a Class other than MYR Class and/or MYR-Hedged Class, investors are required to have a foreign currency account with any Financial Institution as all transactions relating to the particular foreign currency will ONLY be made

The Morningstar Rating is an assessment of a Fund's past performance-based on both return and risk-which shows how similar investments compare with their competitors. A high rating alone is insufficient basis for an investment decision. Where a distribution is declared, investors are advised that following the issue of additional Units/distribution, the NAV per Unit will be reduced from cum-distribution NAV to ex-distribution NAV.