





3-years Fund Volatility 7.9 Low Lipper analytics Mar 31.25

3-years
Fund Volatility
3.2
Very Low
Lipper analytos
Mar. 31.25

USD Class MYR Class MYR Hedged Class

1 Year 3 Year 5 Year Inception



## **AHAM Aiiman Global Income Plus Fund**

(formerly known as AHAM Aiiman Global Sukuk Fund)

A fund that aims at providing a regular income stream through a portfolio of global Shariah-compliant Sukuk opportunities.

Fund Category Fixed Income

Fund Type Income

Benchmark

Dow Jones Sukuk Index

Base Currency

Launch Date / IOP
December 14, 2015 / USD0.50<sub>(USD)</sub>
December 14, 2015 / MYR0.50<sub>(MRR)</sub>

December 14, 2017 / MYR0.50<sub>(MYR-Hedged)</sub> Financial Year End

May 31

Subscription Cash

Initial Sales Charge Max 2.00% of the NAV per Unit

Annual Management Fee

Max 1.20% per annum
Minimum Investment /

Minimum Subsequent Investment USD5,000 / USD1,000(uSD) MYR1,000 / MYR500(M/R-Hedged) MYR1,000 / MYR500(M/R)

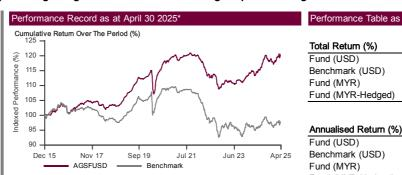
As at April 30, 2025\* Fund Size / NAV Per Unit USD6.4million / USD0.4995(USD) MYR10.1million / MYR0.5054(MYR) MYR9.7million / MYR0.5264(MYR-Hedged)

Fixed Income Yield

J. 170

Fixed Income Duration

4.7 years



December, 2015 to April, 2025 NAV-NAV prices and assuming reinvestment of distributions into the Fund, gross investment based in USD. The value of Units may go down as well as up. Past performance is not indicative of future performance. Source: MomingStar

Performance Table as at April 30 2025*				
Total Return (%)	1 Month	1 Year	3 Year	Since Inception
Fund (USD)	0.7	6.4	5.5	20.5
Benchmark (USD)	0.3	3.3	-1.5	-2.1
Fund (MYR)	-2.0	-3.8	4.8	20.2
Fund (MYR-Hedged)	0.5	3.8	-0.7	12.8

, a				
Fund (USD)	6.4	1.8	1.9	2.0
Benchmark (USD)	3.3	-0.5	-1.0	-0.2
Fund (MYR)	-3.8	1.6	2.0	2.0
Fund (MYR-Hedged)	3.8	-0.2	1.1	1.6
Calendar Year Return (%)	Year To Date	2024	2023	2022

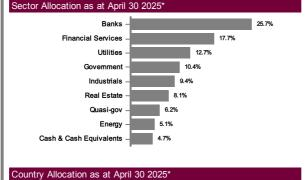
Calendar Year Return (%)	Year To Date	2024	2023	2022
Fund (USD)	2.2	4.3	2.5	-8.2
Benchmark (USD)	1.5	-0.7	1.7	-10.8
Fund (MYR)	-1.3	1.5	7.2	-2.9
Fund (MYR-Hedged)	1.7	1.4	0.0	-7.9

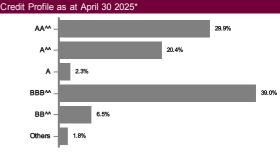
Source: MorningStar

10p 110idings as at 7.pm 00 2020				
Sukuk				
<u>Issuer</u>	Coupon	Maturity Date	<u>%</u>	
Aldar Investment Properties	5.50%	16.05.34	5.6	
Al Rajhi Bank	6.38%	16.05.49	4.6	
DP World Cresent Ltd	5.50%	13.09.33	4.6	
QIB Sukuk Ltd	5.58%	22.11.28	3.8	
EIB Sukuk Company Ltd.	5.43%	28.05.29	3.7	
RAK Capital	5.00%	12.03.35	3.7	
Indonesia Govt Sukuk	5.20%	07.02.34	3.7	
Maf Sukuk Ltd	5.00%	01.06.33	3.6	
Boubyan Sukuk Ltd	3.39%	29.03.27	3.6	
KIB Sukuk Ltd	2.38%	30.11.30	3.6	

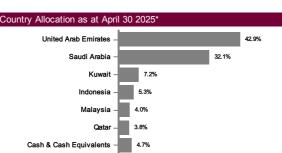
	Incon	16 Distribution History		
				Net Distribution / Yields
6		USD	MYR	MYR-Hedged
3		Class	Class	Class
3		cents/(%)	sen/(%)	sen/(%)
3	2016	0.25 / 0.5	-	-
3	2019	2.00 / 3.7	1.00 / 1.9	-
7	2020	1.00 / 1.9	1.00 / 1.8	0.25 / 0.5
7	2021	1.50 / 2.7	1.50 / 2.7	1.00 / 1.7
7	2022	1.50 / 3.0	1.50 / 2.9	0.09 / 0.2
3	2023	0.91 / 1.9	1.50 / 2.9	1.44 / 2.8
3	2024	2.10 / 4.3	2.30 / 4.3	0.44 / 0.8
3	2025	0.50 / 1.0	0.50 / 1.0	0.50 / 1.0
-				

Distribution Policy: The fund will distribute income subject to the availability of income Quarterly: USD, MYR-Hedged, MYR





The Credit Profile above are a percentage of the Fund's fixed income portion only. \*Source of foreign bonds rating: Bloomberg



<sup>\*</sup> The data provided above is that of the Fund and is a percentage of NAV as at April 30 2025. All figures are subject to frequent changes on a daily basis and the percentages might not add up to 100% due to rounding.

A copy of the Prospectus and Product Highlights Sheet ("PHS") can be obtained at AHAM Asset Management's ("AHAM Capital") sales offices or at www.aham.com.my. Investors are advised to read and understand the contents of Prospectus and the corresponding PHS before investing. There are fees and charges involved when investing in the Fund. Investors are advised to consider and compare the fees and charges as well of the risks carefully before investing. Investors should make their own assessment of the risks involved in investing and should seek professional advice, where necessary. The price of units and distribution payable, if any, may go down as well as up and past performance of the fund should not be taken as indicative of its future performance. The Securities Commission Malaysia has not reviewed this marketing/promotional material and expressly disclaims all liability, however arising from this marketing/promotional material.

To invest in a Class other than MYR Class and/or MYR-Hedged Class, investors are required to have a foreign currency account with any Financial Institution as all transactions relating to the particular foreign currency will ONLY be made via telegraphic transfer.

The Momingstar Rating is an assessment of a Fund's past performance-based on both return and risk-which shows how similar investments compare with their competitors. A high rating alone is insufficient basis for an investment decision. Where a distribution is declared, investors are advised that following the issue of additional Units/distribution, the NAV per Unit will be reduced from cum-distribution NAV to ex-distribution NAV.

Based on the Fund's portfolio returns as at March 31 2025, the Volatility Factor (VF) for this Fund is 7.9 for USD Class (Low), 7.9 for MYR Class (Low), and 3.2 for MYR Hedged Class (Very Low) (source: Lipper). Very Low includes Funds with VF that are above 4.99 but not more than 9.215. Moderate includes Funds with VF that are above 9.215 but not more than 12.075. High includes Funds with VF that are above 12.075 but not more than 16.46. Very High includes Funds with VF that are above 16.46. The VF means there is a possibility for the Fund in generating an upside return or downside return around this VF. The Volatility Class (VC) is assigned by Lipper based on quintile ranks of VF for qualified funds. The Fund's portfolio may have changed since this date and there is no guaranteed that the Fund will continue to have the same VF or VC in the future. Presently, only funds launched in the market for at least 36 months will display the VF and its VC.